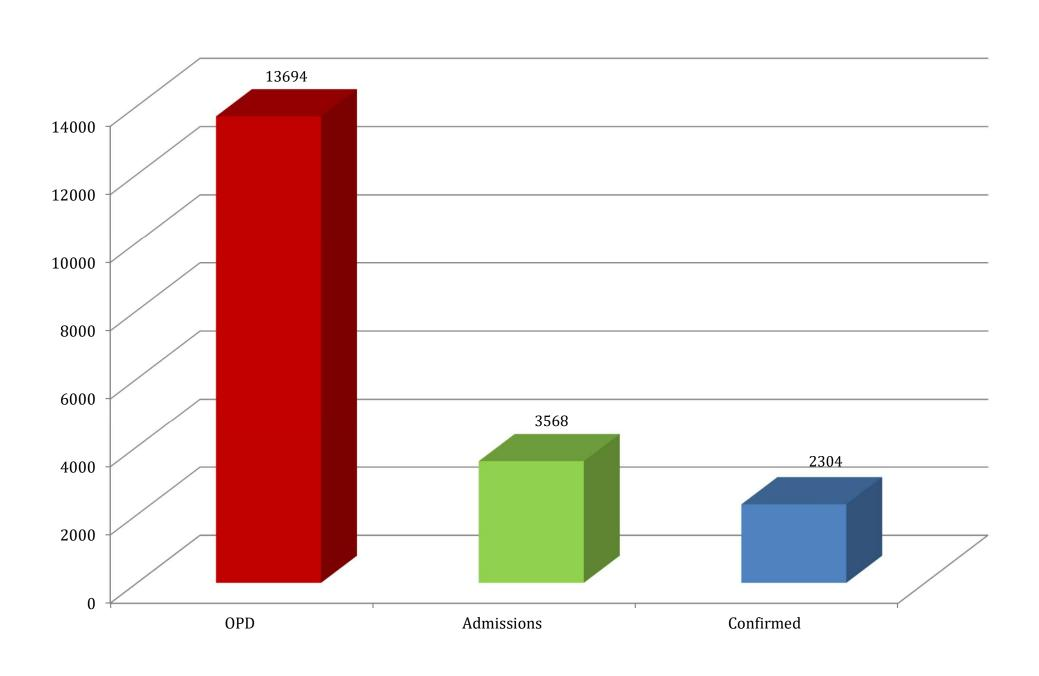
DATA OF DENGUE PATIENTS AT ALLIED HOSPITALS

1st Aug - 31st Oct 2023

| SL# | INFORMATION REGARDING | RED CRESCENT HOSPITAL | HOLY FAMILY HOSPTIAL | BENAZIR BHUTTO HOSPTIAL | DISTRICT HEAD QUARTERS HOSP. | TOTAL |
|-----|---|-----------------------------|-------------------------|-------------------------------|------------------------------------|-------|
| 1 | Patients registered in Outdoor patient department (OPD) | 731 | 7441 | 3985 | 1537 | 13694 |
| 2 | Patients admitted | 230 | 2034 | 811 | 493 | 3568 |
| 3 | Confirmed Patients (Dengue fever) | 138 | 1288 | 505 | 373 | 2304 |
| 4 | Patients currently Admitted | 62 | - | - | - | 62 |
| 5 | Patients admitted during last 24 hours | 37 | - | - | - | 37 |
| 6 | Patients discharged in last 24 hours | 22 | - | - | - | 22 |
| 7 | Patients Presented to (OPD) in last 24 hours | 154 | - | - | - | 154 |
| 8 | Confirmed Patients in last 24 hours | 18 | - | - | - | 18 |
| 9 | Mortality (Total) | - | - | - | - | - |

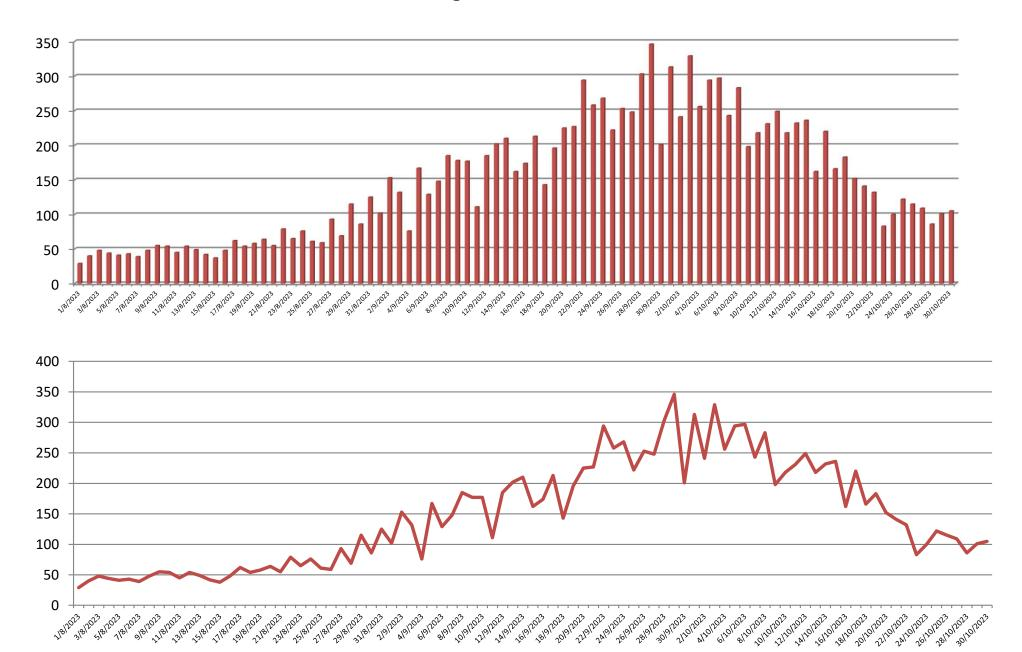
DATA OF DENGUE PATIENTS AT ALLIED HOSPITALS RAWALPINDI MEDICAL UNIVERSITY

1st Aug - 31st Oct 2023



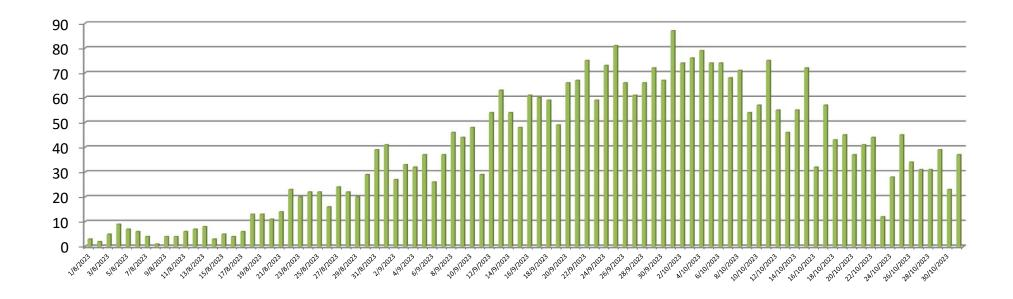
TREND OF LAST 24 HOURS DENGUE PATIENTS OPD, ALLIED HOSPITALS,

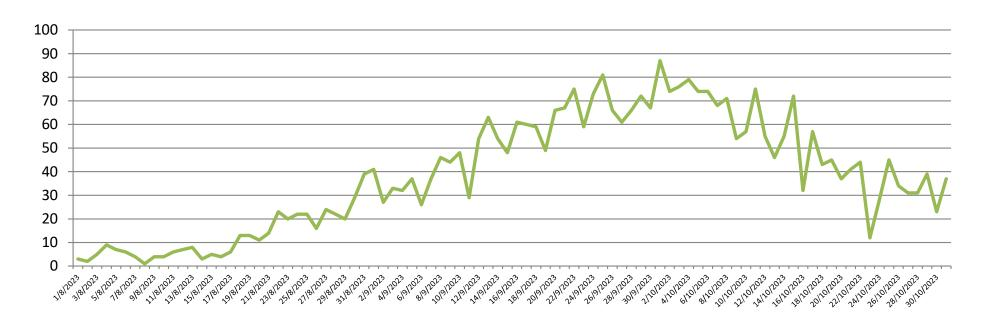
1st Aug To 31st Oct 2023



TREND OF LAST 24 HOURS DENGUE PATIENTS ADMISSIONS ALLIED HOSPITALS,

 1^{st} Aug to 31^{st} Oct 2023





TREND OF LAST 24 HOURS DENGUE CONFIRMED PATIENTS ALLIED HOSPITALS,

1st Aug to 31st Oct 2023

